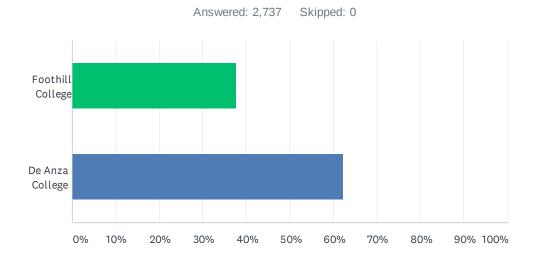
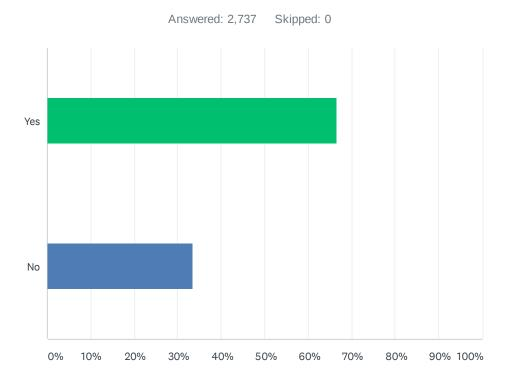
Which college do you attend?



ANSWER CHOICES	RESPONSES	
Foothill College	37.71%	1,032
De Anza College	62.29%	1,705
TOTAL		2,737

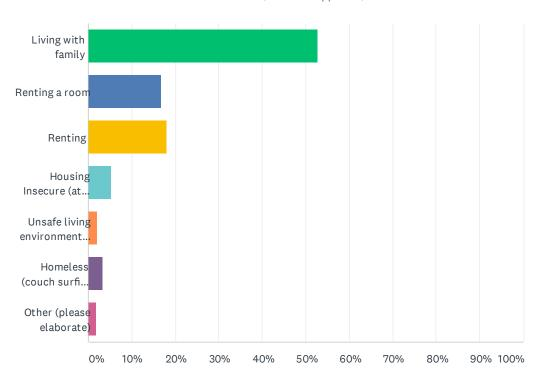
Would you possibly be interested in living in community-based affordable housing?



ANSWER CHOICES	RESPONSES	
Yes	66.46%	1,819
No	33.54%	918
TOTAL		2,737

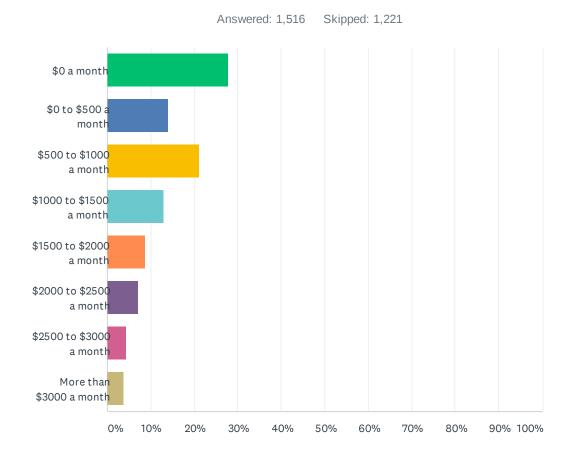
What best describes your current living situation?





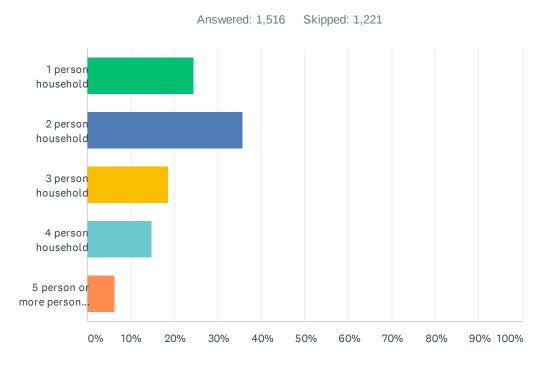
ANSWER CHOICES	RESPONSES	
Living with family	52.70%	799
Renting a room	16.75%	254
Renting	17.94%	272
Housing Insecure (at risk of losing housing for financial or other reasons)	5.28%	80
Unsafe living environment (subject to hurt or harm, emotionally or physically)	2.04%	31
Homeless (couch surfing or living in a car, shelter, outside etc.)	3.30%	50
Other (please elaborate)	1.98%	30
TOTAL		1,516

How much monthly rent are you currently paying?



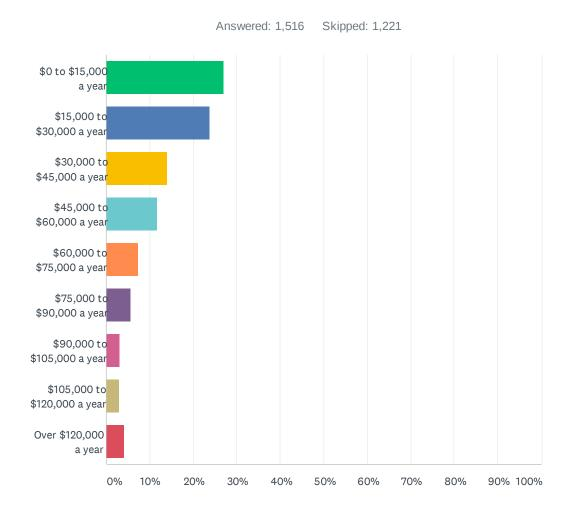
ANSWER CHOICES	RESPONSES	
\$0 a month	27.90%	423
\$0 to \$500 a month	13.98%	212
\$500 to \$1000 a month	21.11%	320
\$1000 to \$1500 a month	12.99%	197
\$1500 to \$2000 a month	8.71%	132
\$2000 to \$2500 a month	7.19%	109
\$2500 to \$3000 a month	4.42%	67
More than \$3000 a month	3.69%	56
TOTAL		1,516

If you could live in affordable community-based housing sponsored by the Foothill-De Anza Community College District in the future, how many people do you think you would be in your household?



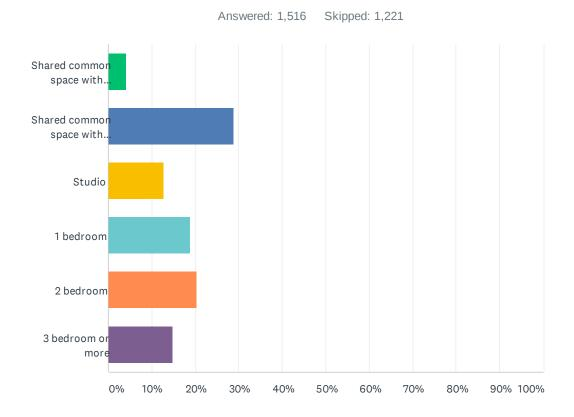
ANSWER CHOICES	RESPONSES	
1 person household	24.54%	372
2 person household	35.69%	541
3 person household	18.67%	283
4 person household	14.78%	224
5 person or more person household	6.33%	96
TOTAL		1,516

Approximate future household yearly income? This includes the yearly income of all future household members including you and your other household members from question 4 above. Please make your best estimate.



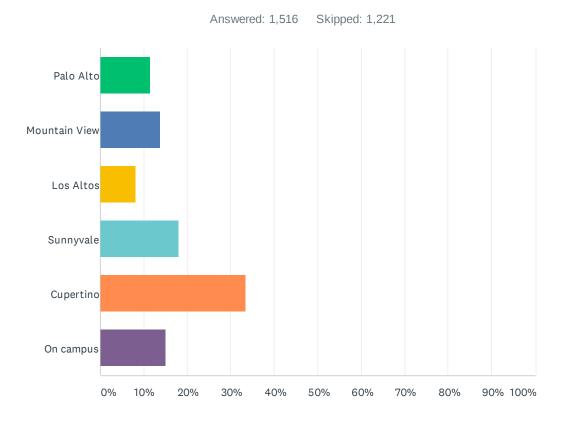
ANSWER CHOICES	RESPONSES	
\$0 to \$15,000 a year	26.98%	409
\$15,000 to \$30,000 a year	23.94%	363
\$30,000 to \$45,000 a year	14.12%	214
\$45,000 to \$60,000 a year	11.68%	177
\$60,000 to \$75,000 a year	7.39%	112
\$75,000 to \$90,000 a year	5.61%	85
\$90,000 to \$105,000 a year	3.23%	49
\$105,000 to \$120,000 a year	2.90%	44
Over \$120,000 a year	4.16%	63
TOTAL		1,516

What size home would meet your household's future needs?



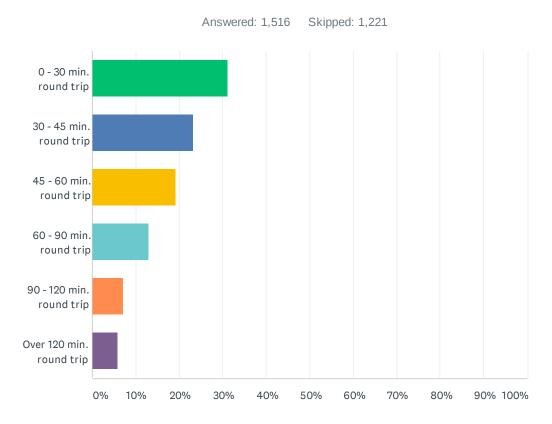
ANSWER CHOICES	RESPONSES	
Shared common space with shared room	4.22%	64
Shared common space with private room	28.96%	439
Studio	12.86%	195
1 bedroom	18.87%	286
2 bedroom	20.25%	307
3 bedroom or more	14.84%	225
TOTAL		1,516

Which of the following areas in the district would you most desire to live in?



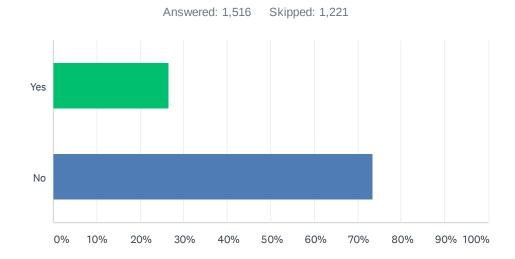
ANSWER CHOICES	RESPONSES	
Palo Alto	11.41%	173
Mountain View	13.85%	210
Los Altos	8.18%	124
Sunnyvale	18.07%	274
Cupertino	33.44%	507
On campus	15.04%	228
TOTAL		1,516

When campus was open, how much time daily did you spend commuting to and from school, round trip?



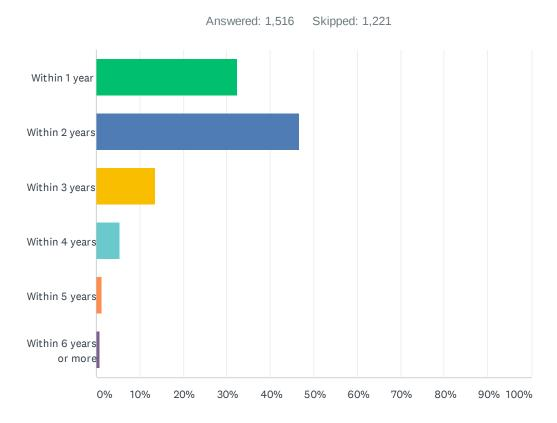
ANSWER CHOICES	RESPONSES	
0 - 30 min. round trip	31.27%	474
30 - 45 min. round trip	23.28%	353
45 - 60 min. round trip	19.26%	292
60 - 90 min. round trip	13.06%	198
90 - 120 min. round trip	7.19%	109
Over 120 min. round trip	5.94%	90
TOTAL	1,5	516

Do you use public transportation to get to or from school?



ANSWER CHOICES	RESPONSES	
Yes	26.52%	402
No	73.48%	1,114
TOTAL		1,516

How many years from now do you think you will complete your education at Foothill College or De Anza College?



ANSWER CHOICES	RESPONSES
Within 1 year	32.39% 491
Within 2 years	46.57% 706
Within 3 years	13.65% 207
Within 4 years	5.34% 81
Within 5 years	1.25% 19
Within 6 years or more	0.79% 12
TOTAL	1,516